
Step-by-Step Instructions for Joining Your MyCatholicDoctor Telehealth Visit

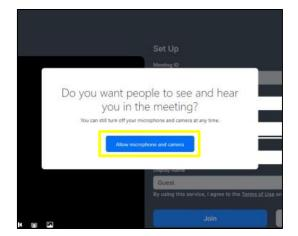
Step 1: Go to your appointment confirmation email and click the link at the time of your visit.

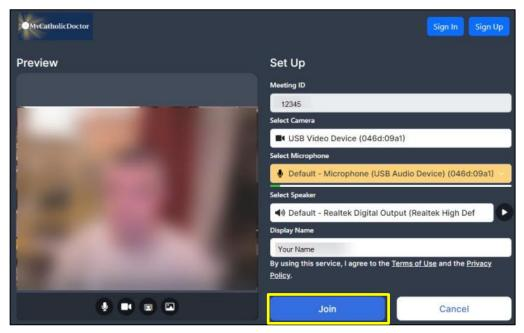
Step 2: Click Begin Telehealth Appointment.





Step 3: Click Allow Microphone and Camera.





Step 4: Click Join.